

## healthy futures

Advancing informed sexual health decisions

# Harris County **Adolescent Health**

A baby is born to a teen mom in Harris County every 3 hours

#### Disparities >>

Factors such as access to health care, information. and economic opportunity can lead to disparities in teen birth rates.

#### **Teen Birth Rate**

	Harris	Texas
Hispanic	26.0	28.2
Black	21.8	22.3
White	8.1	11.7
Asian	1.6	1.5

In 2021, the Harris County birth rate for Hispanic teens was 3.2 times higher times higher than the rate for white teens.

### HARRIS COUNTY TEEN BIRTHS, 2021

#### Teen Birth Rate per 1,000



Harris: 20.0 20.3 Texas: US: 13.9

of teen births in Harris County are repeat births.

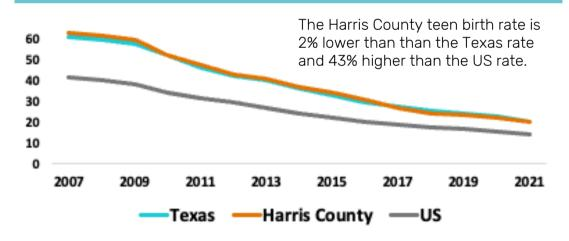
#### **Teen Birth Count**

Births to 10-14 year olds: 59 Births to 15-17 year olds: 876 Births to 18-19 year olds: 2.360

Total Teen Births (10-19) in Harris County, 2021:

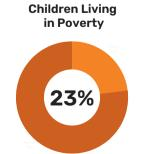
3,295

#### Teen Birth Rate per 1,000 Teens Aged 15-19

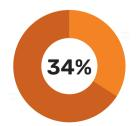


#### Non-Health Social Factors

Structural issues such as poverty and lack of access to health care can contribute to teen pregnancy rates.







#### **Sexually Transmitted Infections**

Though teen pregnancy rates are declining, STIs are increasing among Texas youth. Some increase may be due to better screening, but data suggests actual rates are on the rise.

Reported STI Cases & Rates, Youth 15-24, Harris County

	Count of new cases, 2021	Change from 2009	County rate compared to TX
HIV	299	+10%	+76%
Chlamydia	15,19	+22%	+16%
Gonorrhea	5,835	+70%	+34%