

## healthy futures OF TEXAS

Advancing informed sexual health decisions

# Mclennan County **Adolescent Health**

A baby is born to a teen mom in Mclennan County every 37 hours.

### Disparities >>

Factors such as access to health care, information. and economic opportunity can lead to disparities in teen birth rates.

#### **Teen Birth Rate**

	Mclennan	Texas
Hispanic Black White Asian	29.0 39.3 12.1	28.2 22.3 11.7 1.5

In 2021, the Mclennan County birth rate for Hispanic teens was 2.4 times higher than the rate for white teens.

## MCLENNAN COUNTY TEEN BIRTHS, 2021

#### Teen Birth Rate per 1,000



Mclennan: 21.7 Texas: 20.3 US: 13.9

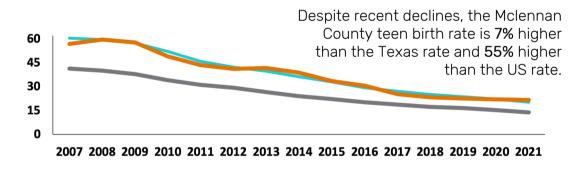
of teen births in 20% Mclennan County are repeat births.

### **Teen Birth Count**

Births to 10-14 year olds: <10 Births to 15-17 year olds: 49 Births to 18-19 year olds: 185

Total Teen Births (15-19) 234 in Mclennan County, 2021:

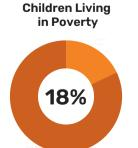
## Teen Birth Rate per 1,000 Teens Aged 15-19



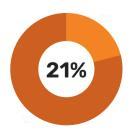
Texas — Mclennan County — US

#### Non-Health Social Factors

Structural issues such as poverty and lack of access to health care can contribute to teen pregnancy rates.







### **Sexually Transmitted Infections**

Though teen pregnancy rates are declining, STIs are increasing among Texas youth. Some increase may be due to better screening, but data suggests actual rates are on the rise.

#### Reported STI Cases & Rates, Youth 15-24, Mclennan County

	Count of new cases, 2020	Change from 2009	County rate compared to TX
HIV	<10	-18%	-29%
Chlamydia	1,341	+34%	+38%
Gonorrhea	569	+87%	+76%