

healthy futures OF TEXAS

Advancing informed sexual health decisions

Webb County **Adolescent Health**

A baby is born to a teen mom in Webb County every 21 hours.

Disparities >>

Factors such as access to health care, information. and economic opportunity can lead to disparities in teen birth rates.

Teen Birth Rate

C	Cameron	Texas
Hispanic Black White Asian	37.7 	28.2 22.3 11.7 1.5

In 2021, 99% of teen births in Webb County were to Hispanic teens.

WEBB COUNTY TEEN BIRTHS, 2021

Teen Birth Rate per 1,000



Webb: 36.1 20.3 Texas: US: 13.9

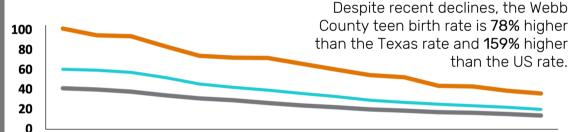
of teen births in Webb County are repeat births.

Teen Birth Count

Births to 10-14 year olds: <10 Births to 15-17 year olds: 129 Births to 18-19 year olds: 287

Total Teen Births (15-19) 416 in Webb County, 2021:

Teen Birth Rate per 1,000 Teens Aged 15-19

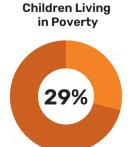


2007 2008 2009 2010 2011 2012 2013 2014 2015 2016 2017 2018 2019 2020 2021

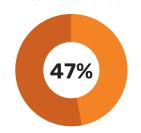
Texas — Webb County — US

Non-Health Social Factors

Structural issues such as poverty and lack of access to health care can contribute to teen pregnancy rates.



Young Adults (19-26) Without **Health Insurance**



Sexually Transmitted Infections

Though teen pregnancy rates are declining, STIs are increasing among Texas youth. Some increase may be due to better screening, but data suggests actual rates are on the rise.

Reported STI Cases & Rates, Youth 15-24, Webb County

	Count of new cases, 2020	Change from 2009	County rate compared to TX
HIV	<10		-75%
Chlamydia	679	6 %	-26%
Gonorrhea	80	142 %	-74%